


INVESTOR PRESENTATION





Disclaimer

This information may contain certain forward-looking statements/details in the current scenario, which is extremely dynamic and increasingly fraught with risks and uncertainties. Actual results, performances, achievements or sequence of events may be materially different from the views expressed herein. Investors/shareholders/public are hence cautioned not to place undue reliance on these statements/details, and are advised to conduct their own investigation and analysis of the information contained or referred to in this section before taking any action with regard to their own specific objectives. None of the companies described herein or any of their respective affiliates, advisors or representatives shall have any liability whatsoever (in negligence or otherwise) for any loss howsoever arising from any use of the Materials or their contents or otherwise arising in connection with the Materials. Further, the discussion following herein reflects the perceptions on major issues as on date and the opinions expressed herein are subject to change without notice. The Company undertakes no obligation to publicly update or revise any of the information, opinions or forward-looking statements expressed in this section, consequent to new information, future events or otherwise.

Sr. No.	Particulars
1.	Torrent Group
2.	Torrent Power Limited
3.	Overview of Operations : Q2 2019-20
4.	Investment Rationale
5.	Five Year Trend : Key Financial & Technical Statistics

1. Torrent Group




TORRENT PHARMACEUTICALS LIMITED

- A generics pharmaceutical major with strong global footprint
- Ranked in top 10 in Indian pharma market with leading position in niche therapeutic areas
- Ranked No. 1 among Indian Pharma companies in Brazil, Germany & Philippines



TORRENT POWER LIMITED

- Leading private sector Integrated Power Utility with presence across generation, transmission and distribution
- Lowest distribution losses in the country
- 24 X 7 power supply in licensed areas
- Excellent operational track record with delightful customer service



TORRENT GAS PRIVATE LIMITED

- New business vertical for City Gas Distribution business
- 13 CGD areas won in the 9th & 10th Round of Bidding by PNGRB
- 3 CGD areas acquired from incumbent players
- Capex plan of ~ Rs. 8100 crs over next 5 years

Torrent Group

(Contd...)

torrent-

GAS

Turnover\$ 301Enterprise Value\$ 848

\$ 3010 Mn \$ 8487 Mn



Spreading smiles Illuminating Lives

Market Cap \$ 5943 Mn Employees 22,950+

Torrent PHARMA





Turnover: \$ 1109 Mn Enterprise Value: \$ 5471 Mn Market Cap: \$ 3989 Mn Employees: 14550+ Generating Trust. Distributing Opportunities. Turnover: \$ 1901 Mn Enterprise Value: \$ 3016 Mn Market Cap: \$ 1954 Mn Employees: 7950+

Building pan-India state-of-art city gas distribution networks in 16 GAs across 7 States Employees: 450+

2. Torrent Power Limited



Thermal

- 2730 MW stateof-art gas based power plants

- 362 MW of coal based plant

Solar

- 138 MW operational capacity over 2 locations

Wind

- 473 MW operational capacity over 6 locations

- 791 MW projects under development

Transmission

- 355 kms 400 kV & 128 Kms of 220 KV, double circuit lines to evacuate power from gas based plants

Distribution - Licensed distribution areas covering Ahmedabad / Gandhinagar, Surat, Dahej SEZ & Dholera SIR

- Franchised distribution areas covering Bhiwandi, Agra & SMK

ASSETS AT A GLANCE

Torrent Power Limited



PORTFOLIO OF ASSETS : THERMAL GENERATION

	Sugen	Unosugen	Dgen	Amgen
Capacity	1147.5 MW (3 x 382.5)			362 MW (1 x 120 MW, 2 x 121 MW)
Plant Type	Gas-based CCPP	Gas-based CCPP	Gas-based CCPP	Coal Based
Location	Near Surat, Gujarat Near Surat, Gujarat Near Bharuc Gujarat		Near Bharuch, Gujarat	Ahmedabad, Gujarat
COD	August - 2009	April - 2013	December - 2014	1988
Fuel	Domestic gas & Imported LNG	Imported LNG	Imported LNG	Domestic & Imported Coal
PPA	835 MW for Distribution areas of Ahmedabad / Gandhinagar & Surat, and 75 MW with MP	278 MW for Distribution areas of Ahmedabad / Gandhinagar & Surat	Embedded generation for licensed areas of Ahmedabad / Gandhinagar	
Others	Contracted Storage-cum-Rega Dahej Termin			

Torrent Power Limited



PORTFOLIO OF ASSETS : RENEWABLE GENERATION

	Solar	Solar	Wind	Wind	Wind	Wind	Wind
Capacity (MW)	51	87	49.6	201.6	50.9	50.4	120
Location	Patan in Gujarat	Adjacent to SUGEN Plant, Gujarat	Jamnagar in Gujarat	Bhuj in Gujarat	Rajkot in Gujarat	Bhavnagar in Gujarat	Gulbarga & Raichur in Karnataka
COD	FY 15	FY 16	FY 12	FY 17	FY 19	FY 19	FY 18
Tariff (₹/kWh)	10.03	6.74	4.15	4.19	4.19	4.19	3.74
PPA	FiT with Company's Licensed Distribution business						FiT with GESCOM, Karnataka
FY 19 PLF	18.65%	16.93%	21.72%	31.59%	23.05%	33.11%	32.21%

PORTFOLIO OF ASSETS : WIND PROJECTS UNDER DEVELOPMENT

Particulars/ Project	SECI I	SECI III	MSEDCL	SECI V
Capacity (In MW)	50*	499.8#	126	115
SCOD	Oct, 2018*	Nov, 2019	Jan, 2020	July 2020
Location (District, State)	Kutch, Gujarat	Kutch, Gujarat	Osmanabad, Maharashtra	Kutch, Gujarat
Fixed Tariff (₹/kWh)	3.46	2.44	2.87	2.76
PPA with	PTC	SECI	MSEDCL	SECI
Total Cost (₹ in Crore)	335	3329	882	800

* Project has been downsized to 50 MW (from initial150 MW), with no financial implications to TPL

See note no. 3 of Statement of Consolidated Financial Results for Q2 2019-20



PORTFOLIO OF ASSETS : DISTRIBUTION

	Lice	ensed Distributi	on	Franchised Distribution		
Particulars	Ahmedabad/ Gandhinagar	Surat	Dahej	Bhiwandi	Agra	
Licensed Area	~ 356 sq. km.	~ 52 sq. km.	~ 17 sq. km.	~ 721 sq. km.	~ 221 sq. km.	
Peak Demand	1,906 MW	687 MW	66 MW	555 MVA	458 MVA	
License validity	Till 2025	Till 2028	Till 2034	25 th Jan 2027	31 st March 2030	
Accolades	 T&D loss 4.98% during FY 18- 19, is amongst the lowest in the country Substantial distribution network undergrounded Consumers enjoy enviable 		 Second Licensee at Dahej SEZ Minimal Distribution losses ~ 100% power reliability 	 Country's first unique PPP distribution franchisee agreement with MSEDCL, now adopted as a standard model for distribution reforms in the country Reduction in AT&C losses from 58% at the time of takeover to 14.90% in FY 2018-19 Reliable power supply & improved customer services 	 Reduction in AT&C losses from 58.77% at the time of takeover to 16.11% in FY 2018-19. Reliable power supply & improved customer services 	

PORTFOLIO OF ASSETS : UPCOMING DISTRIBUTION LICENSE AREA

- ✓ The Company has been awarded distribution license for Dholera Special Industrial Region (Dholera SIR) of ~920 Sq Kms for 25 years as additional licensee
- ✓ Dholera SIR is a major project in the Delhi-Mumbai Industrial Corridor (DMIC), to be developed into a global manufacturing hub supported by world class infrastructure
- ✓ ~Rs 500 Crs of capex is estimated in the licensed area over 5 years, depending on how industries come up in the area
- ✓ Cost plus ROE business model, ensuring atleast post-tax ROE of 14%
- ✓ A new state-of-art network & a large industrial base will ensure minimal T&D losses & low cost of supply.
- ✓ Network development work is under progress; capex incurred till date ~ Rs 41 crs;

PORTFOLIO OF ASSETS : UPCOMING DISTRIBUTION FRANCHISE AREA

- ✓ TPL has been awarded the distribution franchise for Shil, Mumbra & Kalwa area by MSEDCL, based on competitive bidding process for 20 years.
- ✓ The ~65 Sq Kms area is part of Thane Urban Circle of MSEDCL and is emerging as one of the preferred real estate investment destination with promising growth prospects.
- ✓ Bid Levelised input power purchase Rs. 4.87/kWh (Benchmark Levelised input power purchase Rs. 4.82 / kWh)
- ✓ ~Rs 300 Crs of capex is estimated in the franchised area over the term, of which ~Rs 150 Crs of capex is estimated to be invested in first 5years.
- ✓ Reported AT&C loss for base year 2016-17 is 47%. Expected reduction by 15th year 12%
- ✓ P&L accretive in 5 years
- ✓ It is expected to be taken over in Q3 FY 20.

CONSOLIDATED INCOME STATEMENT

Particulars (Rs. Cr.)	Q2 19-20 Unaudited	Q2 18-19 Unaudited	Growth %	H1 19-20 Unaudited	H1 18-19 Unaudited	Growth %	FY 18-19 Audited
Revenue from Operations	3,842	3,445	12%	7,578	6,973	9 %	13,151
Power Purchase Cost	2,179	2,054		4,636	4,439		8,365
Material Cost & Change in Inventory	70	76		145	124		240
Contribution	1,593	1,315	21%	2,797	2,410	16%	4,546
Other Income	49	44		104	96		190
Gen. & Admin Exp.	538	328		909	656		1,346
PBDIT	1,104	1,031	7%	1,992	1,850	8%	3,390
Finance Cost	249	225		497	454		899
Depreciation & amortization	322	304		642	606		1,227
OCI / (Exp.)	(9)	(2)		(13)	0		(10)
Profit Before Tax	524	500	5%	840	790	6%	1,254
Tax Expenses	(226)	87		(184)	149		356
TCI	750	413	82%	1,024	641	60%	898

(Contd...)

The major drivers of increase in the reported Total Comprehensive Income for the quarter are:

- ↑ Contribution from new long term PPA for 278 MWs (Unosugen plant) operationalised during the quarter & higher merchant power sales during the quarter;
- ♠ Favourable judgement from the Appellate Tribunal for Electricity in respect of disputed carrying cost recovery pertaining to an earlier year;
- ↑ Improved performance of franchised distribution businesses;
- ↑ Reduction in tax expenses due to recoverability of previously unrecognised MAT credit pursuant to reduction in MAT rate vide Taxation Laws (Amendment) Ordinance, 2019;
- One off provision towards potential damages and other project related costs arising from expected delays in setting up a wind power project;
- Decrease in contribution from long term PPA of Sugen plant due to new CERC tariff regulations;
- Increase in finance and depreciation costs, reflecting additional capex in distribution and renewable projects.

(Contd...)

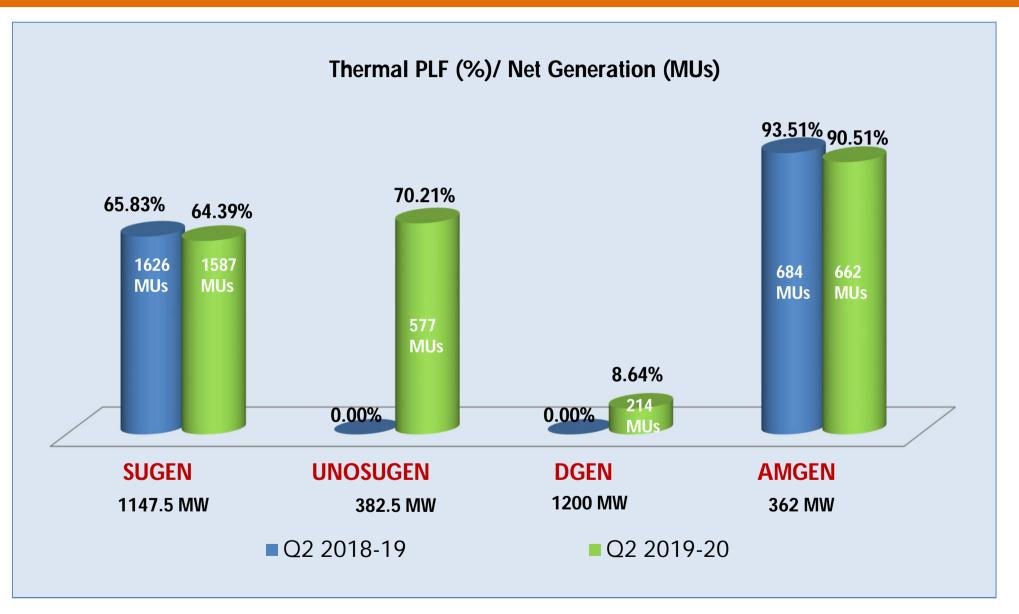
SCHEME OF ARRANGEMENT FOR TRANSFER OF CABLE BUSINESS

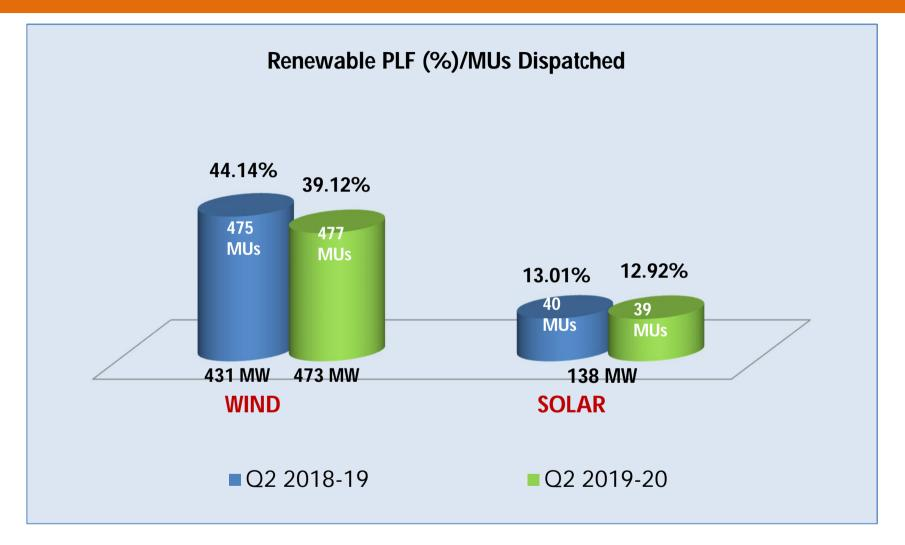
The Board at its meeting of even date, has approved a Scheme of Arrangement for transfer of Cable Business Undertaking of the Company to TCL Cables Pvt. Ltd., a wholly owned subsidiary of the Company, on a going concern basis by way of slump sale with effect from the appointed date of 1st April 2020 for a lump sum consideration of Rs. 214.50 Crore (to be adjusted for change in working capital). The key financial data as per books pertaining to the Cables Business Undertaking for the relevant periods presented in the Statement of results are as follows:

Particulars	Q2 19-20 Unaudited	H1 19-20 Unaudited	FY 18-19 Audited
Revenue from Operations	117.69	231.18	358.02
Profit before tax	3.65	9.92	1.58
Total Assets		248.05	277.93
Total Liabilities		38.16	40.94

The said Scheme is subject to approval of regulatory & statutory authorities.

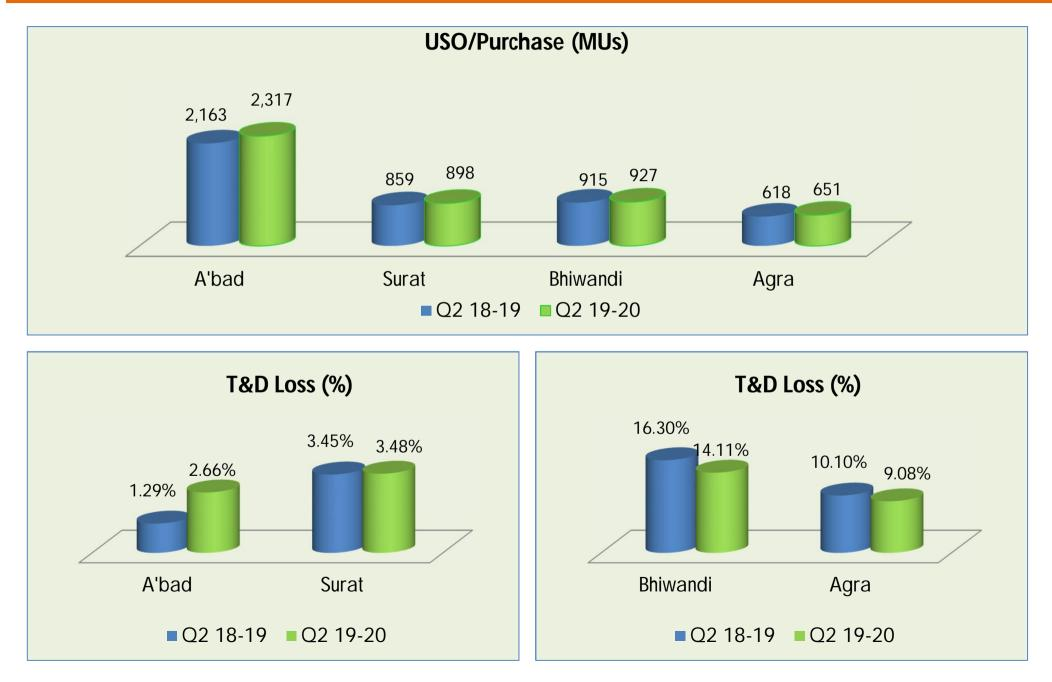
(Contd...)





(Contd...)





- State of the art gas based plants
- Direct import of LNG at efficient cost
- Low environmental footprint & large quantum of renewables in power system creates a favourable conditions for sustainable operations of unutilised capacities
- Govt contemplating scheme for revival of gas based plants – expected to benefit Dgen

- Huge growth potential in renewables at returns higher than COE
- Company's right to win : strong project development, O&M & financial capabilities
- Opportunity of flexible generation to sell pooled RTC power [Renewable + Gas] at competitive cost on a long term basis

- Need for a robust grid to support huge increase in renewables capacity presents attractive opportunities for private transmission players
- Robust regulations & limited project risks
- Company's right to win : strong project development & financial capabilities

- Opportunities for private sector considering the endemic inefficiencies of the public distribution sector
- Torrent has a strong distribution platform to take advantage of upcoming Franchisee & privatisation opportunities in distribution sector

Thermal Generation



Renewable Generation

Transmission

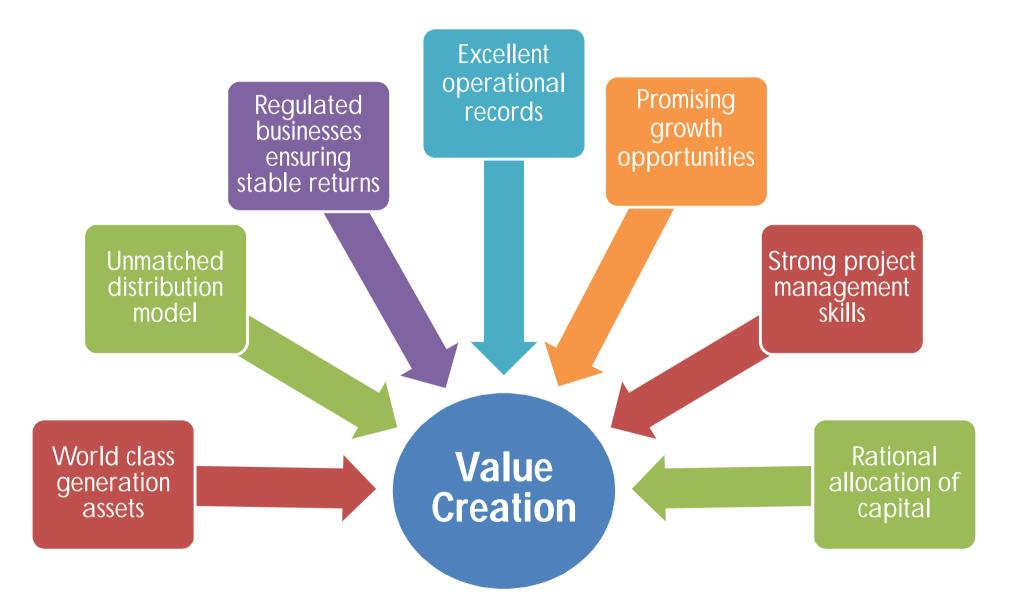




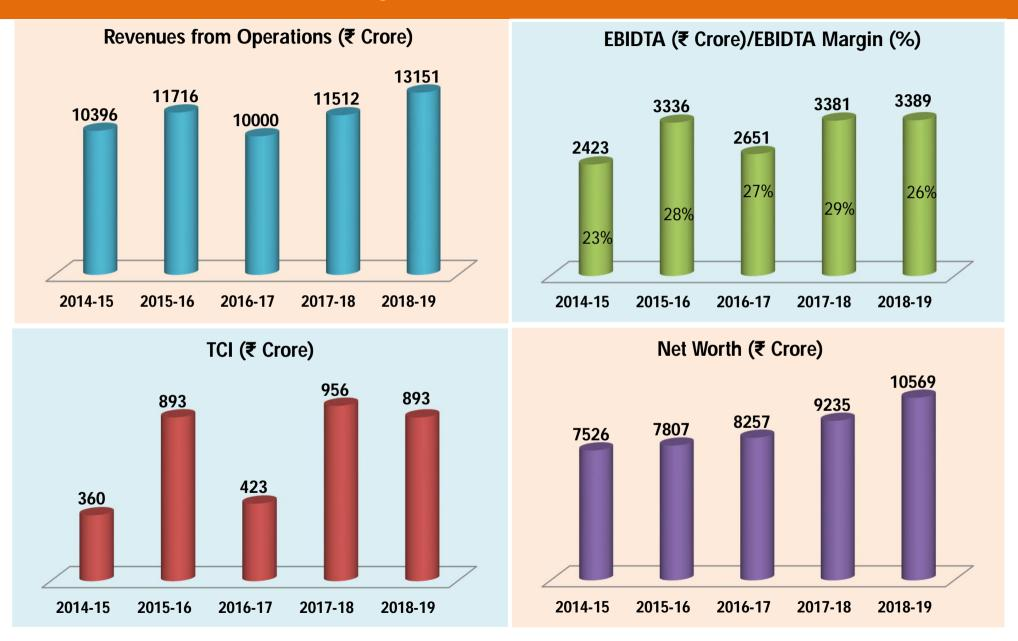


Investment Rationale

(Contd...)



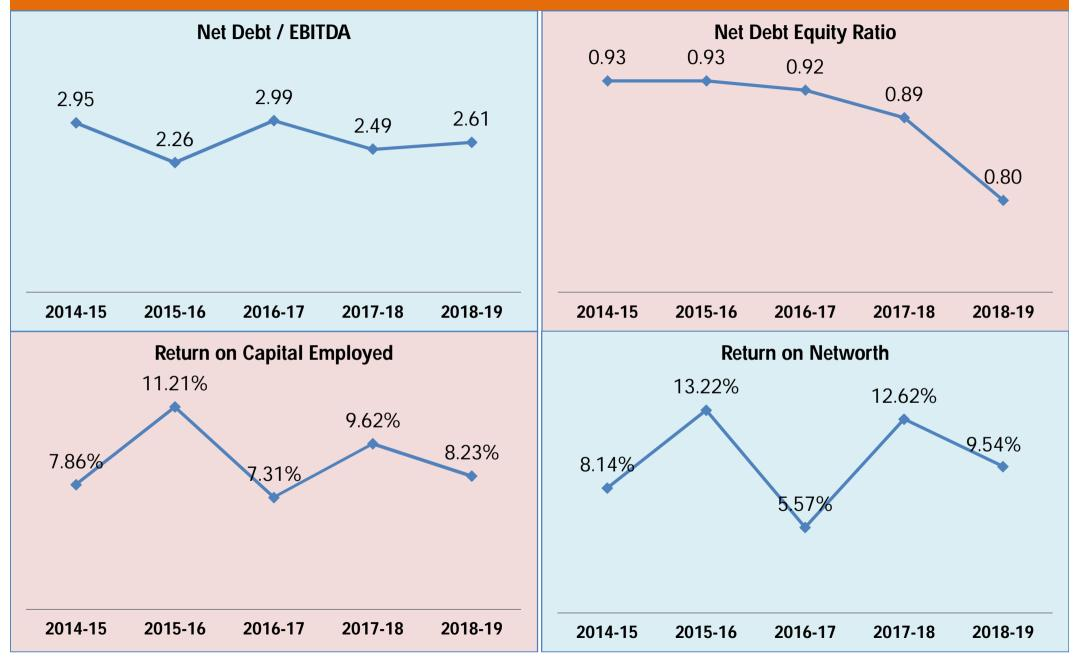
5. Five Year Trend - Key Financial Statistics



Note: FY 2015-16 onwards Financials are based on IND AS. From 1st April 2018, the Company has adopted Ind AS 115, Revenue from Contracts with Customers, hence the numbers of previous periods are not comparable. Net worth includes DTL.

Five Year Trend - Key Financial Statistics

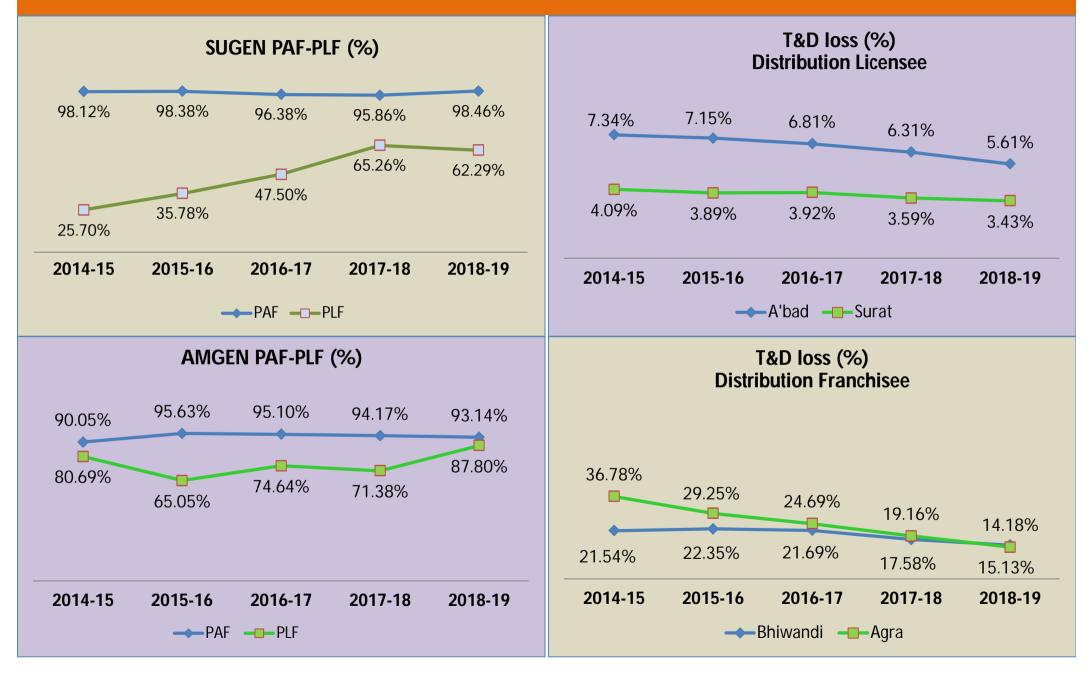




Note: FY 2015-16 onwards Financials are based on IND AS. From 1st April 2018, the Company has adopted Ind AS 115, Revenue from Contracts with Customers, hence the numbers in previous periods are not comparable.

Five Year Trend - Key Technical Statistics

(Contd...)



Note: PLF % in Amgen till FY 17-18 is including C Station which has been retired w.e.f. 02nd April 2018.



THANK YOU

Contact details:

Rishi Shah Torrent Power Limited "Samanvay", 600 Tapovan, Ambawadi, Ahmedabad 380015 Ph. No. (079) 26628473 Email: IR@torrentpower.com

www.torrentpower.com